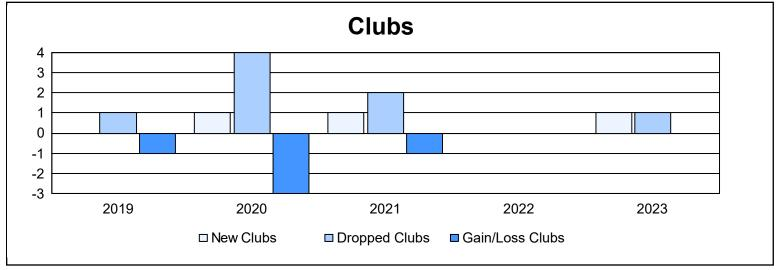
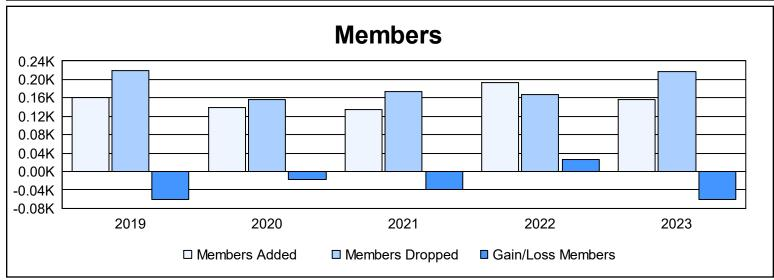
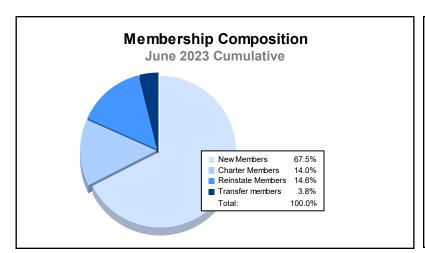
District 4 L5

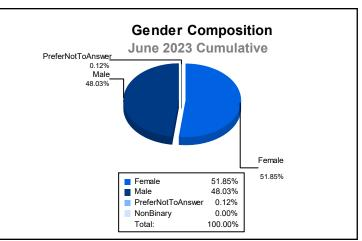
As of June 2023 Cumulative

Year	New Clubs	Dropped Clubs	Gain/ Loss Clubs	New Members	Charter Members	Reinstate Members	Transfer Members	Total Member Added	Total Members Dropped	Gain/ Loss Members
2018-2019	0	1	-1	110	17	23	10	160	220	-60
2019-2020	1	4	-3	91	27	7	13	138	156	-18
2020-2021	1	2	-1	92	30	6	6	134	173	-39
2021-2022	0	0	0	169	2	10	12	193	168	25
2022-2023	1	1	0	106	22	23	6	157	218	-61
Average	1	2	-1	114	20	14	9	156	187	-31









MBR0065 Page 2 of 2 10/6/2023 2:51:16PM